

Class II, Type A2 and B2 Biological Safety Cabinets

The Most Certified Energy-Efficient, Safe, and Ergonomic Biosafety Cabinet in the World



LABCULTURE® CLASS II TYPE A2 (LA2) and B2 (LB2) BIOSAFETY



RS 232 Port and Zero Volt Relay Contact

- RS 232 Port to send operational information to Building Management System (BMS)
- Zero Volt Relay Contact to turn ON/OFF exhaust blower and signal the building alarm



Airflow Sensor

- Monitors real-time airflow for safety
- Alert the user if airflow is insufficient





Sentinel•GOLD







Sentinel™ Gold Microprocessor Controller

- Displays all safety information on one screen
- Centered and angled down for easy reach & viewing
- Selectable Quickstart mode for fast operation



Single Piece Wall

- Large radius for easy cleaning
- Side-mounted electrical outlets and staggered service fixtures, for easy reach



Single Piece Work Tray

- Recessed to contain spillage
- Curved grill to prevent blockage



Raised Arm Rest

- Helps prevent grille blocking
- Comfortable working posture



Available in 0.9, 1.2, 1.5, 1.8 and 2.4 meter models (3', 4', 5', 6' and 8'). Shown with optional telescoping stan

Angled Drain Pan

- Easy to clean
- Does not harbor contaminants





UL 61010,







2 0000

CFDA YY-0569

EN 12469

Esco Labculture Class II Type A2 (LA2) has passed more performance tests in more languages, for more certifications throughout more countries than any other biological safety cabinet in the world.




CABINETS, FEATURING ADVANCED MICROPROCESSOR CONTROLLER

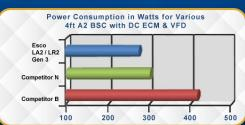
Pressure Switch (LB2 only) Temperature independent Fast response

Energy Efficient DC ECM Motor

- Powered by latest generation DC ECM motor, that is more efficient than legacy ECM and VFD motors
- 70% Energy savings compared to AC motor
- Stable airflow, despite building voltage fluctuations & filter loading
- Night Setback mode to further reduce power consumption by 60%





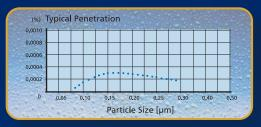


ULPA Filter

- 10x Filtration efficiency of HEPA filter
- Creates ISO Class 3 work zone instead of industry-standard ISO Class 5

Esco cabinets use ULPA filters (per IEST-RP-CC001.3) / H14 per EN 1822 instead of H13 HEPA filters used on many BSCs in the market.

HEPA filters only offer 99.99% typical efficiency at 0.3 micron, while ULPA filters provide 99.999% typical efficiency for particle sizes of 0.1 to 0.3 micron.




Dynamic Chamber

- Blower plenum and side walls are surrounded by negative pressure
- Prevent contaminants from escaping outside
 - Positive pressure
 - Negative pressure



ISOCIDE™ powder coat

- Silver-ion impregnated powder coat
- Inhibit microbial growth to improve safety



The Most Certified BSC in the World

Standards	NSF / ANSI 49, USA*
Compliance	EN 12469, Europe**
	JIS K 3800, Japan**
	CFDA YY-0569, China

Biosafety Cabinets

ISO 14644.1, Class 3, Worldwide JIS B9920, Class 3, Japan BS5295, Class 3, UK US Fed Std 209E, Class 1 USA

Air Quality

EN-1822 (H14), Europe IEST-RP-CC001.3, USA IEST-RP-CC007, USA IEST-RP-CC034.1, USA

Filtration

UL-C-61010A-1, USA CSA22.2, No.1010-192, Canada EN-61010-1, Europe IEC61010-1, Worldwide

Electrical Safety

*The NSF / ANSI 49 certified models are: LA2-4A1-E, LA2-4A2-E, LA2-4A3-E, LA2-5A1-E, LA2-5A2-E, LA2-5A3-E, LA2-6A1-E, LA2-6A1-E, LA2-6A2-E, LA2-6A3-E, LB2-4B1-E, LB2-4B2-E, LB2-4B3-E, LB2-5B1-E, LB2-5B3-E, LB2-5B3-E, LB2-6B1-E, LB2-6B3-E.

Note: LA2 cabinets are certified to NSF, EN, JIS, and CFDA. LB2 cabinets are certified to NSF and CFDA.

**EN 12469 and JIS K 3800 are applicable in LA2 model only.



LABCULTURE® CLASS II TYPE A2 (LA2) and B2 (LB2) BIOSAFETY




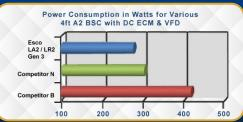
CABINETS, FEATURING ADVANCED MICROPROCESSOR CONTROLLER

abculture RELIANT

Energy Efficient DC ECM Motor

- Powered by latest generation DC ECM motor, that is more efficient than legacy ECM and VFD motors
- 70% Energy savings compared to AC motor
- Stable airflow, despite building voltage fluctuations & filter loading
- Night Setback mode to further reduce power consumption by 60%



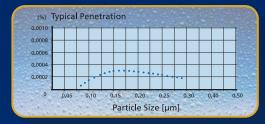


ULPA Filter

- 10x Filtration efficiency of HEPA filter
- Creates ISO Class 3 work zone instead of industry-standard ISO Class 5

Esco cabinets use ULPA filters (per IEST-RP-CC001.3) / H14 per EN 1822 instead of H13 HEPA filters used on many BSCs in the market.

HEPA filters only offer 99.99% typical efficiency at 0.3 micron, while ULPA filters provide 99.999% typical efficiency for particle sizes of 0.1 to 0.3 micron.




Adjustable UV Timer

- Easily adjustable to desired minutes or hours
- Prolongs UV lamp, for not turning it ON overnight



ISOCIDE™ powder coat

- Silver-ion impregnated powder coat
- Inhibit microbial growth to improve safety



	Certification					
	Biosafety Cabinets	Air Quality	Filtration	Electrical Safety		
Standards Compliance	NSF / ANSI 49 NSF	ISO 14644.1, Class 3, Worldwide JIS B9920, Class 3, Japan BS5295, Class 3, UK US Fed Std 209E, Class 1 USA	EN-1822 (H14), Europe IEST-RP-CC001.3, USA IEST-RP-CC007, USA IEST-RP-CC034.1, USA	UL-C-61010A-1, USA CSA22.2, No.1010-192, Canada EN-61010-1, Europe IEC61010-1, Worldwide		

^{*}The NSF / ANSI 49 certified models are: LR2-4S1-E, LR2-4S2-E, LR2-4S3-E, LR2-5S1-E, LR2-5S3-E, LR2-5S3-E, LR2-6S1-E, LR2-6S2-E, and LR2-6S3-E.



LA2 and LR2 CLASS II TYPE A2 BIOSAFETY CABINETS



Cabinet Filtration System

- Ambient air is pulled through front grille to create inflow, without going into the work surface. Inflow is joined by half of the downflow, to create front air curtain that is fine-tuned to create a large performance envelope. The combined air stream travels through the back air column towards the blower.
- Approximately % of the air in the common plenum is exhausted through the ULPA filter to the room. The remaining % of the air is passed through the downflow ULPA filter and into the work area as a vertical laminar flow air to create ISO Class 3 work surface and prevents cross contamination.
- Near the work surface, the downflow splits. About half goes to the front grille, and half goes to the rear grille. A small portion enters the the side capture zones to prevent dead air corners (small blue arrows).
- The design was optimized to give large performance envelope, that provides operator and product protection at wide Inflow and Downflow variation from the Nominal point.

The Performance Envelope Concept 50 0.65 m/s 0.60 120 0.55 110 Inflow Velocity Nominal 0.35, 0.53 m/s 0.50 100 (70, 105 fpm) 0.45 90 П 0.40 80 0.35 70 n

0.35

Downflow Velocity

0.40

- Nominal Airflow
- Personnel / Product Protection

0.25

0.30

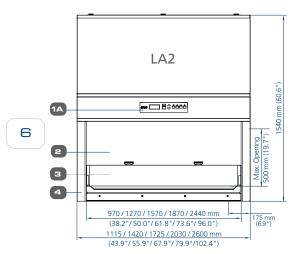
- Area of Personnel / Product Protection
- ▲ No Personnel /
 Product Protection

0.50 m/s

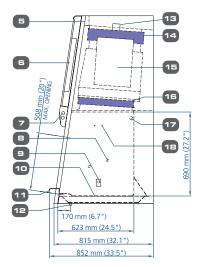
0.45

Area of no Personnel / Product Protection

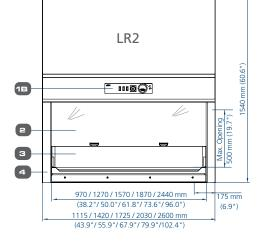
Model LA2 and LR2 Biological Safety Cabinet Engineering Drawing



- 1A. (LA2 and LB2) Sentinel™ Gold Microprocessor Controller
- 1B. (LR2) Simple Switches Controller
- 2. Tempered Glass Sash Window
- 3. Stainless Steel Back Wall
- 4. Side Panel
- 5. RS232 Port, Zero Volt Relay Contact
- 6. Electrical Panel

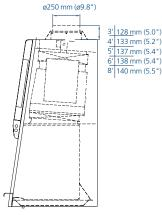


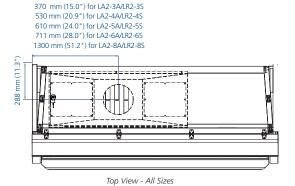
- 7. Fluorescent Lamp
- 8. Service Fixture Retrofit Kit Provision (2 on each side)
- 9. Electrical Outlet Retrofit Kit Provision
- 10. Stainless Steel Single Piece Work Tray
- 11. Arm Rest
- 12. Drain Valve



- 13. Airflow Sensor
- 14. Exhaust H14 Filter
- 15. Energy-efficient DC ECM Blower
- 16. Downflow H14 Filter
- 17. UV Light Retofit Kit Provision
- 18. IV Bar Retrofit Kit Provision

Optional Exhaust Collar Positions for Thimble-Ducting for LA2 and LR2 Models







Side View - All Sizes

Labculture® | Labculture® • RELIANT

LB2 CLASS II TYPE B2 BIOSAFETY CABINET For Biohazard and Chemical Hazard

Side capture zones

Dynamic air barrier, inflow and forward-directed downflow air converge

Cabinet Filtration System

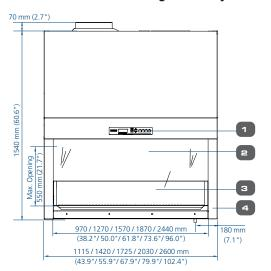
- Ambient air is pulled through the front grille to prevent contamination of the work surface and work product. The inflow does not mix with the clean air within the cabinet work
- Ambient air is taken in through a pre-filter at the top of the cabinet, and passes through the downflow ULPA filter, entering the work zone as laminar flow. The uniform, nonturbulent air stream protects against cross contamination within and throughout the work area.
- Near the work surface, the downflow air stream splits with a portion moving toward the front air grille, and the remainder moving to the rear air grille. A small portion of the ULPA filtered downflow enters the intake perforations at the side capture zones at a higher velocity (small blue arrows).

315 mm (12.4")

14

- A combination of inflow and downflow air streams forms an air barrier that prevents contaminated room air from entering the work zone, and prevents work surface emissions from escaping the work zone. The downflow combined with the inflow air enters the common air plenum.
- All air in the common plenum is HEPA-filtered and exhausted via a dedicated ducting system to the external environment.
- Fail-safe system ensures that in case of exhaust failure, the cabinet's main fan automatically shuts down to ensure safety to the user.

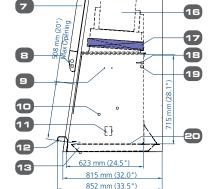
Model LB2 Biological Safety Cabinet Engineering Drawing

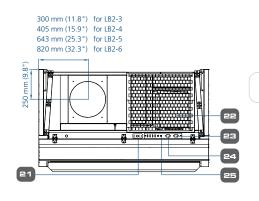


ULPA-filtered air

Room air / Inflow air

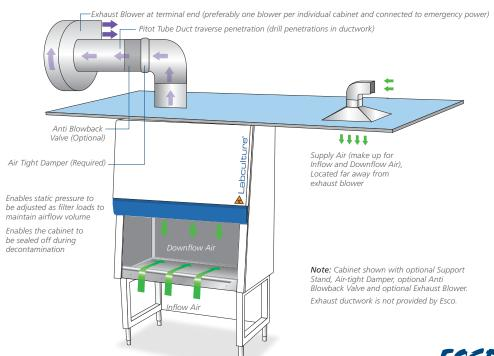
Unfiltered / potentially contaminated air





- 1. Sentinel™ Gold Microprocessor Controller
- 2. Tempered Glass Sash Window
- 3. Stainless Steel Back Wall
- 4. Side Panel
- 5. Pressure Switch Port
- 6. Exhaust Sensor
- 7. Electrical Panel
- 8. Fluorescent Lamp
- 9. IV Bar Retrofit Kit Provision
- 10. Service Fixture Retrofit Kit Provision
- 11. Electrical Outlet
- 12. Arm Rest
- 13. Drain Valve
- 14. Exhaust Ducting
- 15. Exhaust H14 Filter
- 16. Energy-efficient DC ECM Blower
- 17. Downflow H14 Filter
- 18. Downflow Sensor
- 19. UV Light Retrofit Kit Provision
- 20. Single Piece Stainless Steel Work Tray
- 21 RS232 Port
- 22. Pre-filter
- 23. Cabinet Power Inlet
- 24. Zero Voltage Relay Contact for Exhaust System
- 25. Zero Voltage Relay Contact for Remote Alarm

Recommended LB2 Cabinet Installation



	Accesso	ories for LA	A2, LB2 and LR	2 Biological S	afety Cabinet	s		
		LA2-3A1-E 2010705	LA2-4A1-E 2010670	LA2-5A1-E 2010671	LA2-6A1-E 2010672	LA2-8A1-E 2010928		
			LA2-3A2-E 2010706	LA2-4A2-E 2010691	LA2-5A2-E 2010692	LA2-6A2-E 2010693	LA2-8A2-E 2011205	
			LA2-3A3-E 2010707	LA2-4A3-E 2010685	LA2-5A3-E 2010686	LA2-6A3-E 2010687	LA2-8A3-E 2010921	
			LB2-3B1-E 2010708	LB2-4B1-E 2010673	LB2-5B1-E 2010674	LB2-6B1-E 2010682		
Cabinet	Stainless Steel S	ide Wall	LB2-3B2-E 2010709	LB2-4B2-E 2010694	LB2-5B2-E 2010695	LB2-6B2-E 2010696		
			LB2-3B3-E 2010710	LB2-4B3-E 2010688	LB2-5B3-E 2010689	LB2-6B3-E 2010690		
				LR2-4S1-E 2010845	LR2-5S1-E 2010847	LR2-6S1-E 2010849		
			LR2-3S2-E 2010701	LR2-4S2-E 2010702	LR2-5S2-E 2010703	LR2-6S2-E 2010704	LR2-8S2-E 2011006	
			LR2-3S3-E 2010913	LR2-4S3-E 2010851	LR2-5S3-E 2010853	LR2-6S3-E 2010855		
	Anti-blowback EG Powder Coated		ABBV-10P 5170352					
	Valve 10 inches (LA2 & LR2 only)	304 Stainless Steel	ABBV-10S 5170354					
	Anti-blowback Valve 12 inches	EG Powder Coated	ABBV-12P 5170353					
Followed Donation	(LB2 only)	304 Stainless Steel	ABBV-12S 5170355					
Exhaust Ducting	Exhaust Damper				B2-DAMPER 5170104			
	Exhaust Collar (L	A2 & LR2 only)	ECO-LA23-MK3-LH 5170097	ECO-LA24-MK3-LH 5170099	ECO-LA25-MK3-LH 5170101	ECO-LA26-MK3-LH 5170102	ECO-LA28-MK3-LH 5170536	
	Inlet Collar (LB2 o	nly)	ICO-LB23 5170320	ICO-LB24 5170263	ICO-LB25 5170316	ICO-LB26 5170322		
	Pre-filter (LB2 only)	PF-2 6090001					
	UV Lamp		UV-15A-L 5170251		UV-30A-L 5170255		UV-15A-L (x2) 5170251	
	IV Bar		IV-955 5170276	IV-1260 5170277	IV-1265 5170278	IV-1870 5170279		



















Labculture® | Labculture® • RELIANT

Electrical Outlet	Direct Mounted / GFCI	EO						
	EU SF-Gas-40 mm			SF-1G40 5170002				
	EU SF-Vacuum-40 mm			SF-1V40 5170003				
Comico Eivituros	EU SF-Air-40 mm			SF-1A40 5170006				
Service Fixtures	EU SF-Nitrogen-40 mm	SF-1N40 51700011						
	EU SF-Water-40 mm			SF-1W40 51700017				
	EU SF-Universal-40 mm			SF-2U40 51700018				
	Fixed Stand with Leveling Feet, 28" height	SPL-3A0 Gen 2 5130188	SPL-4A0 Gen 2 5130189	SPL-5A0 Gen 2 5130190	SPL-6A0 Gen 2 5130163	SPBL-8A0 5131286		
	Fixed Stand with Leveling Feet, 34" height	SPL-3B0 Gen 2 5131092	SPL-4B0 Gen 2 5130151	SPL-5B0 Gen 2 5131093	SPL-6B0 Gen 2 5131094	SPBL-8B0 5131287		
	Fixed Stand with Caster Wheels, 28" height	SPC-3A0 Gen 2 5130155	SPC-4A0 Gen 2 5130152	SPC-5A0 Gen 2 5130162	SPC-6A0 Gen 2 5130154	SPC-8A0 Gen 2 5131122		
Support Stands, Ships Flat	Fixed Stand with Caster Wheels, 34" height	SPC-3B0 Gen 2 5130165	SPC-4B0 Gen 2 5130166	SPC-5B0 Gen 2 5130167	SPC-6B0 Gen 2 5130168	SPC-8B0 Gen 2 5131123		
	Telescopic Stand with Leveling Feet, 1" adjustment	STL-3A0 5130050	STL-4A0 5130051	STL-5A0 5130052	STL-6A0 5130053	STL-8A0 5130054		
	Telescopic Stand with Caster Wheels, 1" adjustment	STC-3A0 5130055	STC-4A0 5130056	STC-5A0 5130057	STC-6A0 5130058	STC-8A0 5130059		
	Motorized Height Stand with Caster Wheels, 39.5" height	SPM-3A_	SPM-4A_	SPM-5A_	SPM-6A_	SPM-8A_		
	Arm Rest Padding	MEWREST 5170127						
Mice	Foot Rest	FT-REST 5170492						
Misc	Laboratory Chair	ME-LD-AR360 1150006						
	IQ OQ Protocol	9010179						











SAL-_A0 Gen 2

SAL-_B0 Gen 2

SPC-_A0 Gen 2









IQ OQ



Class II Type A2 Biological Safety Cabinets

	TECHNICAL SPECIFICATIONS						
Labculture® Clas	s II A2	LA2-3AE	LA2-4AE	LA2-5AE	LA2-6AE	LA2-8AE	
Labculture® Relia	ant Class II A2	LR2-3SE	LR2-4SE	LR2-5SE	LR2-6SE	LR2-8SE	
Nominal Size		0.9 meter (3')	1.2 meter (4')	1.5 meter (5')	1.8 meter (6')	2.4 meters (8')	
External Dimension (W x D x H)	s *	1115 x 852 x 1540 mm (44.0" x 33.5" x 60.6")	1420 x 852 x 1540 mm (56.0" x 33.5" x 60.6")	1725 x 852 x 1540 mm (68.0" x 33.5" x 60.6")	2030 x 852 x 1540 mm (80.0" x 33.5" x 60.6")	2600 x 852 x 1540 mm (102.4" x 33.5" x 60.6"	
Internal Dimension: (W x D x H)	570 X 625 X 670 Hill				2440 x 623 x 670 mm (96.0" x 24.5" x 26.4")		
Usable Work Area		0.45 m² (4.8 sq.ft.)	0.6 m² (6.5 sq.ft.)	0.75 m² (8.1 sq.ft.)	0.9 m² (9.7 sq.ft.)	1.2 m² (13 sq.ft.)	
Tested Opening		229 mm (9")	229 mm (9")	229 mm (9")	203 mm (8")	203 mm (8")	
Working Opening		274 mm (10.8")	274 mm (10.8")	274 mm (10.8")	248 mm (9.8")	248 mm (9.8")	
Average Airflow	Inflow			0.53 m/s (105 fpm)			
Velocity	Downflow	0.35 m/s (70 fpm)	0.35 m/s (70 fpm)	0.35 m/s (70 fpm)	0.33 m/s (65 fpm)	0.33 m/s (65 fpm)	
	Inflow	424 m³/h (251 cfm)	555 m³/h (328 cfm)	686 m³/h (406 cfm)	724 m³/h (426 cfm)	945 m³/h (560 cfm)	
	Downflow	628 m³/h (363 cfm)	822 m³/h (476 cfm)	1016 m³/h (588 cfm)	1210 m³/h (700 cfm)	1579 m³/h (914 cfm)	
	Exhaust	424 m³/h (251 cfm)	555 m³/h (328 cfm)	686 m³/h (406 cfm)	724 m³/h (426 cfm)	945 m³/h (560 cfm)	
Airflow Volume	Required Exhaust with Optional Thimble Exhaust Collar	529 m³/h (311 cfm)	764 m³/h (450 cfm)	1116 m³/h (657 cfm)	1164 m³/h (685 cfm)	1540 m³/h (913 cfm)	
	Static Pressure for Optional Thimble Exhaust Collar	32 Pa / 0.12 in H ₂ O	49 Pa / 0.19 in H ₂ O	62 Pa / 0.24 in H ₂ O	79 Pa / 0.31 in H ₂ O	100 Pa / 0.40 in H ₂ O	
ULPA Filter Typical I	Efficiency	>99.999% for particle size between 0.1 to 0.3 microns per IEST-RP-CC001.3 / H14 per EN 1822					
Carried Funiarian **	NSF / ANSI 49	62.5 dBA	63 dBA	63.5 dBA	64 dBA	64.5 dBA	
Sound Emission**	EN 12469	59.5 dBA	60 dBA	60.5 dBA	61 dBA	61.5 dBA	
Fluorescent Lamp Ir	ntensity			>1000lux (>93 foot-candles)			
Cabinet	Main Body	Electro-galvanized steel with white oven-baked epoxy-polyester Isocide™ antimicrobial powder-coated finish, 1.5 mm (0.06") / 16 gauge thick					
Construction	Work Zone	Stainless steel Type 304 with No.4 finish, 1.5 mm (0.06") / 16 gauge thick					
	Full Load Amps 230 V		10	A		10 A and 5 A	
Electrical	Full Load Amps 115 V		13 A and 8 A				
	Heat Load	853 BTU/Hr	972 BTU/Hr	1177 BTU/Hr	1297 BTU/Hr	1774 BTU/Hr	
Nominal Power Cor	nsumption	250 W	285 W	345 W	380 W 520 W		
Net Weight***		243 Kg (536 lbs)	283 Kg (624 lbs)	350 Kg (772 lbs)	426 Kg (939 lbs)	580 Kg (1279 lbs)	
Shipping Weight**	*	292 Kg (644 lbs)	345 Kg (761 lbs)	410 Kg (904 lbs)	486 Kg (1072 lbs)	640 Kg (1411 lbs)	
Shipping Dimension Maximum (W x D x		1200 x 950 x 1900 mm (47.2" x 37.4" x 74.8")	1550 x 950 x 1900 mm (61.0" x 37.4" x 74.8")	1950 x 950 x 1900 mm (76.8" x 37.4" x 74.8")	2150 x 950 x 1900 mm (84.6" x 37.4" x 74.8")	2720 x 950 x 1900mm (84.6" x 37.4" x 74.8"	
Shipping Volume, N	/laximum***	2.17 m³ (77 cu.ft.)	2.80 m³ (99 cu.ft.)	3.52 m³ (124 cu.ft.)	3.88 m³ (137 cu.ft.)	4.91 m³ (173 cu.ft.)	

^{*}Depth includes the remove-able arm rest and front cover.

Class II Type A2 can be used to handle minute quantities of volatile toxic chemicals and trace amounts of radionucleotides when thimble ducted. Use this option if chemical vapor re-circulation into the work zone is permitted.

Power Rating	Voltage (VAC)	Frequency (Hz)	Example
1	230	50	LA2-4A1
2	115	60	LA2-4A2
3	230	60	LA2-4A3

Labculture® | Labculture® • RELIANT

When they are removed, depth is 790 mm (31.1").

^{**}Noise reading in open field condition / **anechoic** chamber. Noise reading in **normal room varies** by room size, layout, and background noise, but may reach roughly 3-4 dBA above these values

^{***}Cabinet only, excludes optional stand.

Class II Type B2 Biological Safety Cabinets

TECHNICAL SPECIFICATIONS							
Labculture® Class II B2 LB2-3BE LB2-4BE LB2-5BE LB2-6BE							
Nominal Size	0.9 meter (3') 1.2 meter (4') 1.5 meter (5') 1.8 meter (6				1.8 meter (6')		
External	Without Base Stand	1115 x 852 x 1610 mm (44.0" x 33.5" x 63.3")	1420 x 852 x 1610 mm (56.0" x 33.5" x 63.3")	1725 x 852 x 1610 mm (68.0" x 33.5" x 63.3")	2030 x 852 x 1610 mm (80.0" x 33.5" x 63.3")		
Dimension* (W x D x H)	With Optional Base Stand, 711 mm (28") type	1115 x 852 x 2321 mm (44.0" x 33.5" x 91.4")	1420 x 852 x 2321 mm (56.0" x 33.5" x 91.4")	1725 x 852 x 2321 mm (68.0" x 33.5" x 91.4")	2030 x 852 x 2321 mm (80.0" x 33.5" x 91.4")		
Internal Dimensio					1870 x 623 x 715 mm (73.6" x 24.5" x 28.1")		
Usable Work Area		0.45 m² (4.8 sq.ft.)	0.6 m ² (6.5 sq.ft.)	0.75 m² (8.1 sq.ft.)	0.9 m² (9.7 sq.ft.)		
Tested Opening		203 mm (8.0")	203 mm (8.0")	203 mm (8.0")	203 mm (8.0")		
Working Opening	g	274 mm (10.8")	274 mm (10.8")	274 mm (10.8")	248 mm (9.8")		
Average Airflow	Inflow		0.53 m/s	(105 fpm)			
Velocity	Downflow		0.31 m/s	(60 fpm)			
	Inflow	376 m³/h (223 cfm)	492 m³/ h (292 cfm)	608 m³/h (361 cfm)	724 m³/h (429 cfm)		
	Downflow	628 m³/h (363 cfm)	822 m³/h (476 cfm)	1016 m³/h (588 cfm)	1210 m³/h (700 cfm)		
Airflow Volume	CBV Exhaust Air Volume**	1127 m³/h (658 cfm)	1476 m³/h (862 cfm)	1824 m³/h (1065 cfm)	2173 m³/h (1269 cfm)		
	Min Exhaust Static Pressure	400 Pa / 1.6 in H ₂ 0	375 Pa / 1.5 in H ₂ 0	375 Pa / 1.5 in H ₂ 0	400 Pa / 1.6 in H ₂ 0		
	CBV Exhaust Static Pressure**	575 Pa / 2.3 in H ₂ 0	550 Pa / 2.2 in H ₂ 0	550 Pa / 2.2 in H ₂ 0	575 Pa / 2.3 in H ₂ 0		
Supply ULPA Filter	Typical Efficiency	≥99.999% for particle size between 0.1 to 0.3 microns					
Exhaust HEPA Filte	er Typical Efficiency		≥99.99% at	0.3 microns			
Maximum Sash Օլ	oening -	508 mm (20")					
Sound	NSF / ANSI 49	57 dBA	58 dBA	59 dBA	60 dBA		
Emission***	EN 12469	54 dBA	55 dBA	56 dBA	57 dBA		
Fluorescent Lamp	Intensity At Zero Ambient		>100 (>93 foot				
Cabinet Construction	Main Body	Electro-galvanized ste	eel with white oven-baked epoxy- 1.5 mm (0.06")	' '	powder-coated finish,		
Construction	Work Zone	Sta	ainless steel Type 304 with No.4 fir	nish, 1.5 mm (0.06") / 16 gauge th	nick		
	Full Load Amps 230 V		8	A			
Electrical	Full Load Amps 115 V	10 A					
	Heat Load	566 BTU/Hr	645 BTU/Hr	781 BTU/Hr	860 BTU/Hr		
Nominal Power Co	onsumption	166 W	189 W	229 W	252 W		
Net Weight***		279 Kg (615 lbs)	317 Kg (699 lbs)	359 Kg (791 lbs)	438 Kg (966 lbs)		
Shipping Weight*	***	318 Kg (703 lbs)	370 Kg (814 lbs)	402 Kg (886 lbs)	491 Kg (1083 lbs)		
Shipping Dimension (W x D x H)****	ons, Maximum	1210 x 950 x 1950 mm					
Shipping Volume,	Maximum****	2.24 m³ (79.1 cu.ft.)	2.82 m³ (99.6 cu.ft.)	3.52 m³ (124.3 cu.ft.)	3.98 m³ (140.6 cu.ft.)		

^{*}Height includes exhaust collar, and depth includes the remove-able arm rest and front cover. When they are removed, depth is 790 mm (31.1").

^{****}Cabinet only, excludes optional stand.

Power Rating	Voltage (VAC)	Frequency (Hz)	Example
1	230	50	LB2-4B1
2	115	60	LB2-4B <mark>2</mark>
3	230	60	LB2-4B3

Class II Type B2 can be used to handle volatile toxic chemicals and radionucleotides because by default it's hard ducted. Use this option if chemical vapor re-circulation into the work zone is not permitted.



^{**}This Concurrent Balance Value (CBV) Exhaust Volume (per Pitot Duct Traverse) and Static Pressure at cabinet exhaust connection should be used when sizing the HVAC exhaust and supply.

^{***}Noise reading in open field condition / **anechoic** chamber. Noise reading in **normal room varies** by room size, layout, and background noise, but may reach roughly 3-4 dBA above these values

ESCO LIFESCIENCES GROUP

42 LOCATIONS IN 21 COUNTRIES ALL OVER THE WORLD



Follow us on social media, download our apps, and scan the OR code for more info.



























Esco Micro Pte. Ltd. • 21 Changi South Street 1 • Singapore 486 777 Tel +65 6542 0833 • mail@escolifesciences.com www.escolifesciences.com

Esco Technologies, Inc. • 903 Sheehy Drive, Suite F, Horsham, PA 19044, USA Tel: +1 215-441-9661 • Fax 484-698-7757 eti.admin@escolifesciences.com

Esco Lifesciences Group Offices: Bangladesh | China | Denmark | Germany | Hong Kong | India | Indonesia | Italy | Japan | Lithuania | Malaysia | Myanmar | Philippines | Russia | Singapore | South Africa | South Korea | Taiwan | Thailand | UAE | UK | USA | Vietnam

